

CARGO-LOGIC™

PT #40002

GUARANTEED...FOR LIFE.

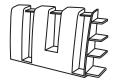
Important Safety Information

To avoid risk of personal injury or property damage:

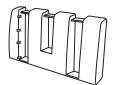


- Do not use Cargo-Logic system as a safety restraint for large, heavy, or unsafe objects.
- Large, heavy, or unsafe objects may be thrown about your vehicle during heavy braking or during an accident.
- Do not use the Cargo-Logic™ system to stack objects higher than vehicle seatbacks.

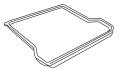
Contents NOTE: Actual product may vary from illustration.







Female Block

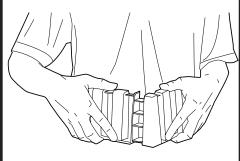




Cargo Mat

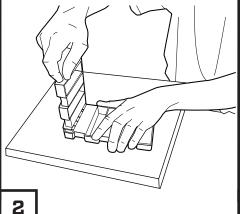
Installation Steps NOTE: Actual application may vary slightly from illustrations.

Align the male block with a female so that Velcro® faces down. Align the fingers with the corresponding recesses.

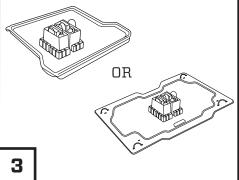


1 Care and Cleaning

Place the parts on a firm surface and press until they snap together.



Install the cargo liner by positioning it in the cargo area or trunk. See below illustration for examples of how to use the Cargo-Logic system.



- 1. For normal cleaning simply vacuum with a non-motorized attachment.
- 2. For heavy cleaning wash with mild soap. Hose off and air dry.

Note: Do not use high pressure sprayers. Do not use heat guns or heated dryers.